Geoprobe[®] 3230DT Drill Rig

Geotechnical Work to Environmental Work in One Machine

The Geoprobe[®] 3230DT is ideal for geotechnical and environmental applications. The patented CB Combo Head has the power to turn augers and the speed for mud rotary, while also providing a direct push hammer.

VIDEOS AVAILABLE AT GEOPROBE.COM/3230DT WHEN YOU SEE THIS SYMBOL

Patented CB Combo Head

Percussion hammer


- 2-speed and 4-speed rotary drives available
- Patented hydraulic head clamp
- Torque options up to 6,000 ft-lbf and speeds up to 800 rpm

Wireless & Tethered Remote Drive

Water / Mud Pumps

- Multiple configurations available
- Separate hydraulic circuit improves mud rotary performance

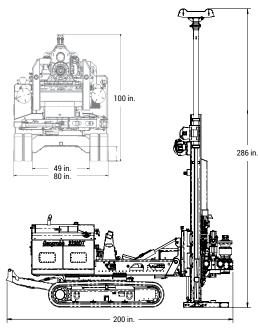
Rear Blade (Stabilization & Tool Transport) 7-inch Single Clamp Breakout

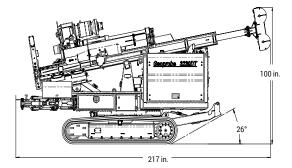


Outriggers for Stabilization

WEIGHT & DIMENSIONS

Base Unit Weight: 17,500 lb. (7,938 kg.) With Typical Options: 20,500 lb. (9,299 kg.)





TOOLING

Typical Geoprobe® Tooling for the 3230DT

- · 60-in. Direct Push Tooling
- Probe Rod Sizes: 6.0 in., 4.5 in., 3.75 in., 2.25 in.
- Dual Tube Soil Sampling (DT60, DT45, DT37)
- Groundwater Sampling (SP22)
- Prepacked Monitoring Well Installations (up to 2.0 in.)
- HSA System (Up to 8.25 in.)
- NWL Wireline System
- · SPT Sampling (Interlocking Split Spoon Sampler, Driven Casing SPT, HSA, Solid Auger, Mud Rotary)

Hydraulic head clamp assembly for mobile drill rig manufactured under US Patent 8.056.640 Rig shown with optional features. Weights & dimensions subject to change without notice



OPTIONS

Combo Head

4 Speed Combo Head with GH70 Hammer (6,000 ft-lbf, 800 rpm)
 2 Speed Combo Head with GH70 Hammer (6,000 ft-lbf, 150 rpm)

Combo Head U-Joints

• 1.625 Female Hex U-joint Assembly • 2.0 Female Hex U-joint Assembly

Mast / Winch

- · Telescoping Mast, Dual Winch
- Telescoping Mast, Triple Winch 3 ft. Mast Extension
- Winch Kit: 8,500 lbf (Pos. 1)
- Winch Kit: 5,000 lbf (Pos. 1)
- Winch Kit: 1,800 lbf with Quick Change Hook (Pos. 2)
 Winch Kit: 1,100 lbf with Quick Change Hook (Pos. 2)
- Winch Kit: 1,800 lbf with Quick Change Hook (Pos. 3) • Winch Kit: 1,100 lbf with Quick Change Hook (Pos. 3)

Breakout

- 9 in. Pullback Breakout Kit
- 7 in. Breakout Kit
- · Coring Upgrade Kit for 7 in. Breakout

Automatic Drop Hammer

- Automatic Drop Hammer, 140 lb.
- Expansion Kit
 - 340 lb. • 300 lb.
- 170 lb • Weight, 65 kg

Rotational Safety Cage

• Safety Cage

Water Swivels

 Water Swivel and Bracket Top Spline Water Swivel (4 Speed Only)

Control System

• Head Feed Pressure Control Kit

Water / Mud Pumps

- Centerline 71/2 x 10 Mono Pump

Hydraulic Extruder

- Hydraulic Extruder Kit
- 3 in. Shelby Tube Hydraulic Cradle Assembly

Air Compressor

Air Line Oiler Kit

Rod Racks

Tool Rack Side Mount

Toolboxes


• 53 in. Toolbox 20 in. Toolbox



4-Speed Combo Head



Automatic Drop Hammer, 140 lb.



Telescoping Mast, Dual Winch



Pullback Breakout Kit



SPX40 Pump Kit

Videos, Photos, Specifications, Resources geoprobe.com/3230dt



Outriggers • Drill Mast Outrigger Kit

- SPX40 Pump
- Triplex Pump



