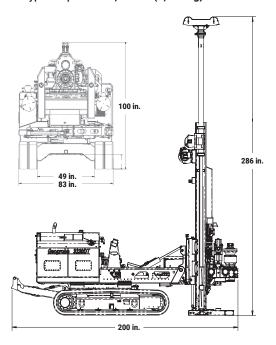
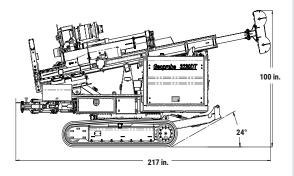
# Geoprobe 3230DT Drill Rig



# **WEIGHT & DIMENSIONS**

Base Unit Weight: 17,500 lb. (7,938 kg) With Typical Options: 20,500 lb. (9,299 kg)





# **TOOLING**

## Typical Geoprobe® Tooling for the 3230DT

- 60 in. Direct Push Tooling
- Probe Rod Sizes: 6.0 in., 4.5 in., 3.75 in., 2.25 in.
- Dual Tube Soil Sampling (DT60, DT45, DT37)
- **Groundwater Sampling (SP22)**
- Prepacked Monitoring Well Installations (up to 2.0 in.)
- HSA System (up to 8.25 in.)
- NWL Wireline System
- · SPT Sampling (Interlocking Split Spoon Sampler, Driven Casing SPT, HSA, Solid Auger, Mud Rotary)

Hydraulic head clamp assembly for mobile drill rig manufactured under US Patent 8,056,640 Rig shown with optional features. Weights & dimensions subject to change without notice



# **OPTIONS**

# **Combo Head Options**

- · 2-Speed Combo Head with GH70 Hammer (6,000 ft-lbf, 150
- 4-Speed Combo Head with GH70 Hammer (6,000 ft-lbf, 800 rpm)

## **Combo Head U-Joints**

- 1.625 Female Hex U-joint Assembly
   2.0 Female Hex U-joint Assembly
   Hollow Stem Auger 4.25 HDZK
   Hollow Stem Auger 6.25 HDZK

# **Automatic Drop Hammer**

- Automatic Drop Hammer, 140 lb.Expansion Kit

  - 340 lb. · 300 lb
- 170 lb. Weight, 65 kg

#### **Mast & Winch**

- Telescoping Mast, Dual Winch
  Telescoping Mast, Triple Winch
  3 ft. Mast Extension
  Winch Kit: 8,500 lbf (Pos. 1)
  Winch Kit: 5,000 lbf (Pos. 1)
  Winch Kit: 1,800 lbf with Quick Change Hook (Pos. 2)
  Winch Kit: 1,100 lbf with Quick Change Hook (Pos. 2)
  Winch Kit: 1,100 lbf with Quick Change Hook (Pos. 3)
  Winch Kit: 1,100 lbf with Quick Change Hook (Pos. 3)

#### **Breakout**

- 9 in. Pullback Breakout Kit
  7 in. Breakout Kit
  Coring Upgrade Kit for 7 in. Breakout

# **Rotational Safety Cage**

· Safety Cage

#### **Water Swivels**

- Water Swivel and Bracket
  Top Spline Water Swivel (4-Speed only)

# **Control System**

· Head Feed Pressure Control Kit

# Water & Mud Pumps

- Moyno® 3L8 Pump Moyno® 3L6 Pump SPX40 Pump Triplex Pump Centerline 7.5 x 10 Mono Pump

# **Hydraulic Extruder**

- Hydraulic Extruder Kit
   3 in. Shelby Tube Hydraulic Cradle Assembly

# **Toolboxes & Rod Racks**

- 53 in. Toolbox20 in. ToolboxTool Rack Side Mount

# **Additional Options**


- Aluminum Mud Tub 175 gal.
  Measurement While Drilling (MWD)
  3230 CPT Anchor Kit
  Air Line Oiler Kit
  Drill Mast Outrigger Kit
  LIM Data Acquisition System



4-Speed Combo Head



Automatic Drop Hammer, 140 lbs.



Telescoping Mast, Dual Winch



Pullback Breakout Kit

